

ESSential Insights into Latvians' Social Wellbeing:

what the European Social Survey Round 10 data tell us

Jurijs Ņikišins

Assistant Professor, Senior Researcher

Univerisity of Latvia

ESS National Coordinator in Latvia

europeansocialsurvey.org

ESS is a European Research Infrastructure Consortium (ESS ERIC)

European Social Survey: Overview

• First funded in 2001

Funded by the European Commission, following preparatory work by Roger Jowell and Max Kaase at the European Science Foundation

- Academic cross-national survey Measuring attitudes, behaviour, and demographics of people in Europe (but also incl. Israel, Turkey, Ukraine etc.)
- **10 rounds completed** Every two years since 2002/03 in 39 participating countries
- Face-to-face interviews R1-9 The questionnaire lasts one-hour and has been translated into 50 languages

- Self-completion methods in R10
 Due to the pandemic, national teams
 could implement self-completion
 methods in Round 10 for the first time
- All data free for non-commercial use Available to download from the ESS Data Portal in a range of file formats for statistical software programmes
- Over 215,000 registered users More than 65% students
- 6,585 academic publications
 Journal articles, books, working and
 conference papers that analysed our
 data have been published (2003-22)



European Social Survey: Core Scientific Team (CST)

- 1. HQ: City, University of London (UK)
- 2. Centerdata (Netherlands) CENTERD
- 3. GESIS Leibniz Institute for the Social Sciences (Germany)
- 4. Sikt Norwegian Agency for Shared Services in Education and Research (Norway)
- 5. SCP The Netherlands Institute for Social Research (Netherlands)
- 6. Universitat Pompeu Fabra (Spain)
- 7. University of Essex (UK) 5 University of Essex
- 8. University of Ljubljana (Slovenia)



up

Universitat

University of Ljubljana Faculty of Social Science

Pompeu Fabra Barcelona

🗅 Sikt

3



Participating countries

10 ROUNDS

- Belgium 1.
- 2. Finland
- 3. France
- Germany 4.
- Hungary 5.
- Ireland 6.
- The Netherlands 7.
- 8. Norway
- 9. Poland
- 10. Portugal
- 11. Slovenia
- 12. Spain
- 13. Sweden
- 14. Switzerland
- 15. United Kingdom

9 ROUNDS

- 16. Austria
- 17. Czechia
- 18. Estonia

8 ROUNDS

19. Denmark

7 ROUNDS

- 20. Israel
- 21. Lithuania
- 22. Slovakia

6 ROUNDS

23. Bulgaria 24. Cyprus 25. Italy

5 ROUNDS

- 26. Greece 27. Iceland 28. Russia
- 29. Ukraine

4 ROUNDS

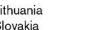
30. Croatia 31. Latvia

2 ROUNDS

- 32. Albania
- 33. Luxembourg
- 34. Montenegro
- 35. Romania
- 36. Serbia
- 37. Turkey

1 ROUND

38. Kosovo 39. North Macedonia





Round 10 (2020-22)



- 31 participating countries
- Complications with fieldwork due to pandemic
- Several countries switched to self-completion modes
- Extended fieldwork period: September 2020 – May 2022
- Weighted data now available for 30 countries
- Separate datasets: Face to face & Self-completion



ESS Questionnaire Structure

CORE MODULES

- Media/Internet use, social trust
- Political interest, trust in others / institutions, electoral and other forms of participation, party allegiance, socio-political orientations, immigration
- Subjective wellbeing, social exclusion, crime, religion, perceived discrimination, national and ethnic identity, vote intention in EU referendum

- Socio-demographic profile: household composition, sex, age, marital status, type of area, education & occupation of respondent, partner, parents, union membership, income and ancestry
- Human Values Scale

ROTATING MODULES (ESS R10):

- Understandings and Evaluations of Democracy
- Digital Social Contacts in Work and Family Life

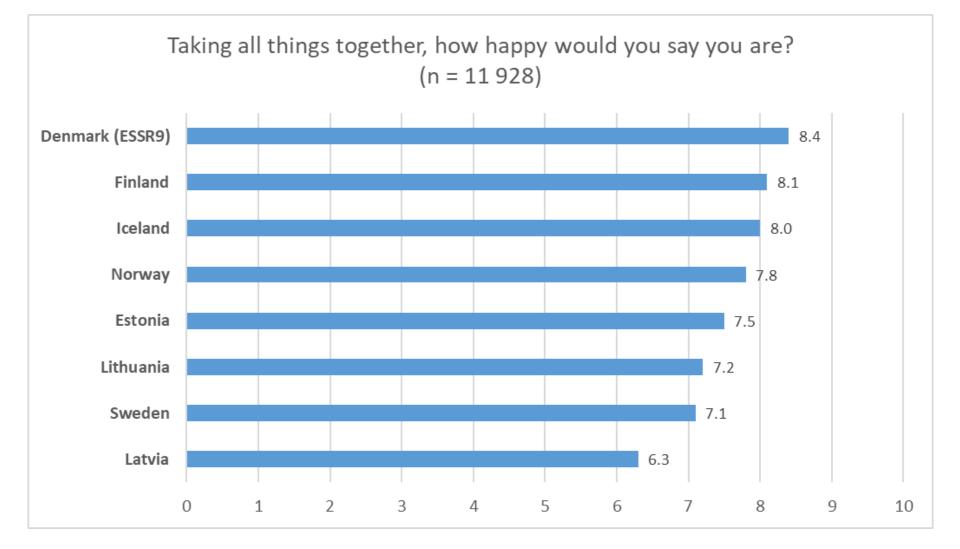


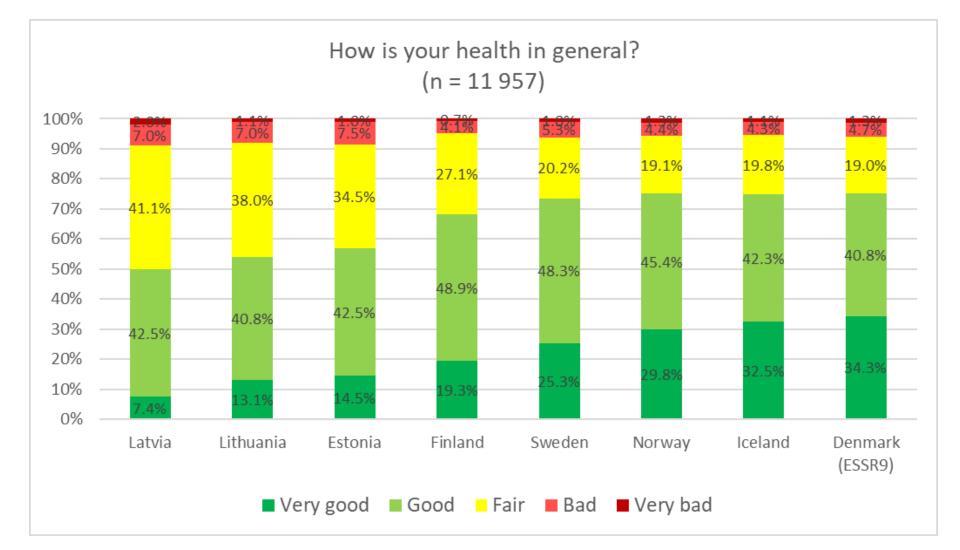
ESSential Insights: Countries & Topics

- Subjective happiness, health, social life
- Household income and feelings about its sufficiency
- Subjective safety
- Satisfaction with institutional performance (democracy, government, economy, education, healthcare)



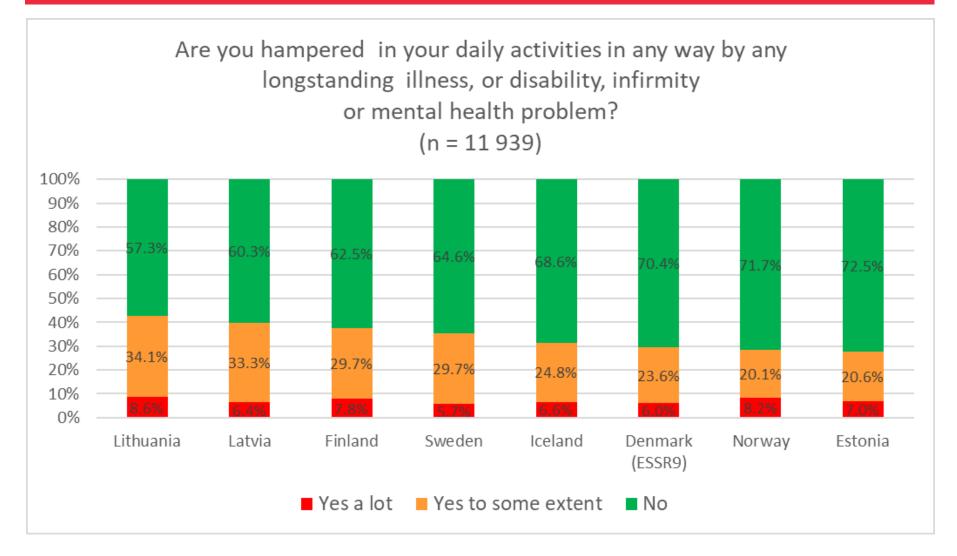




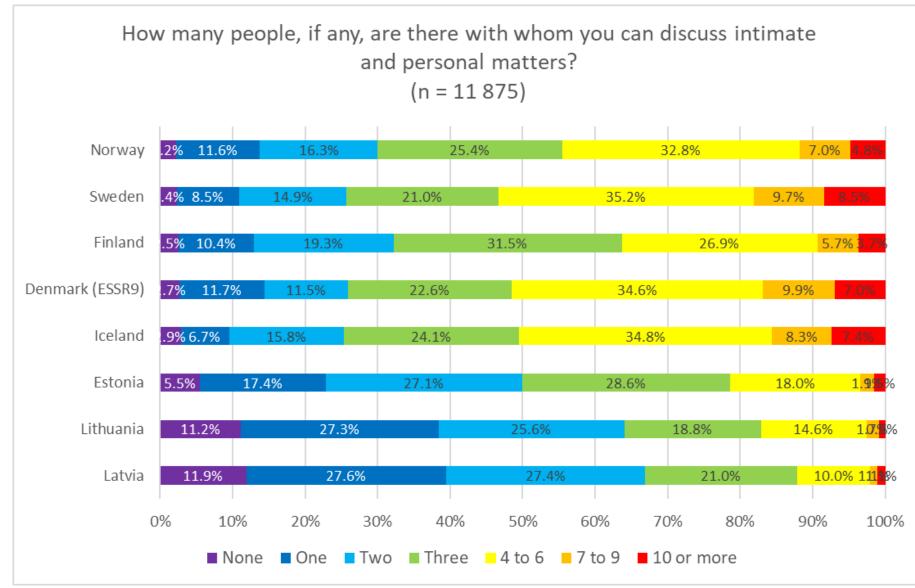


European Social Survey

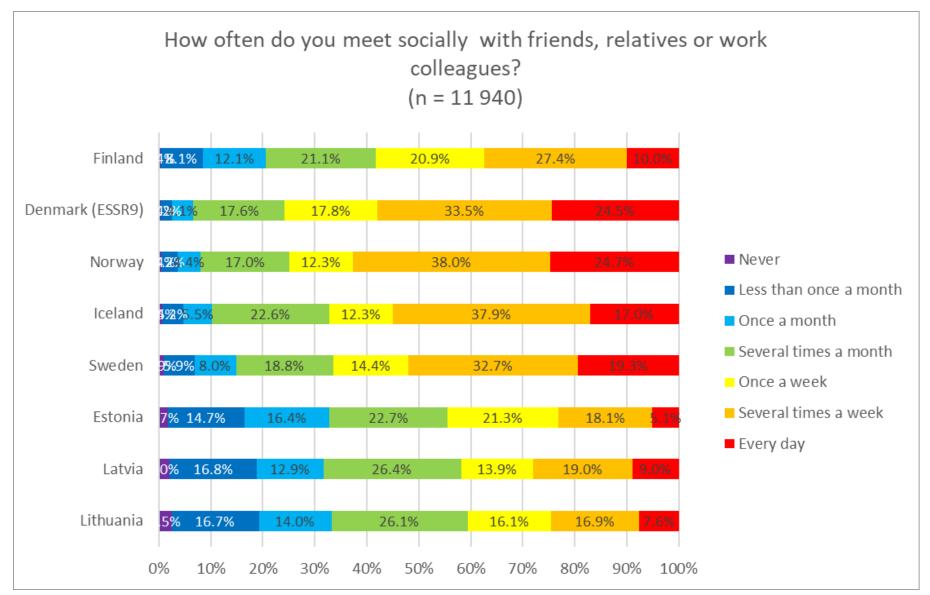






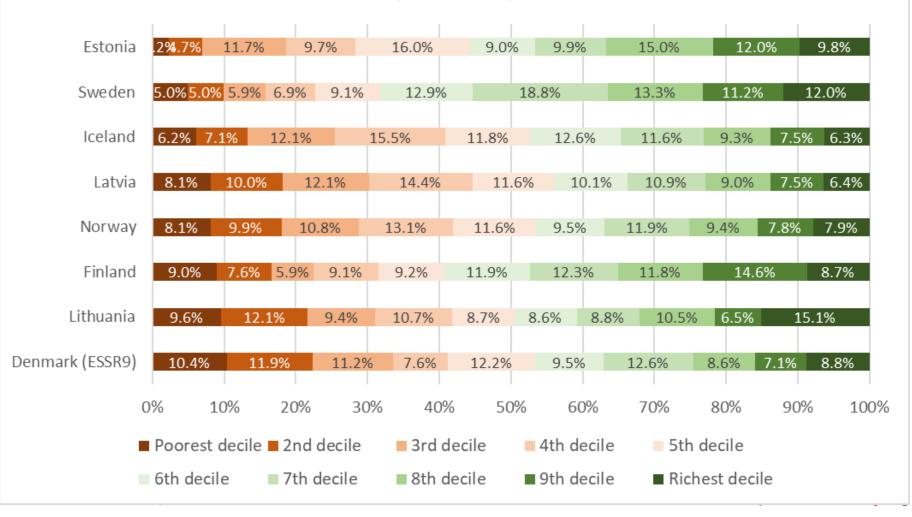




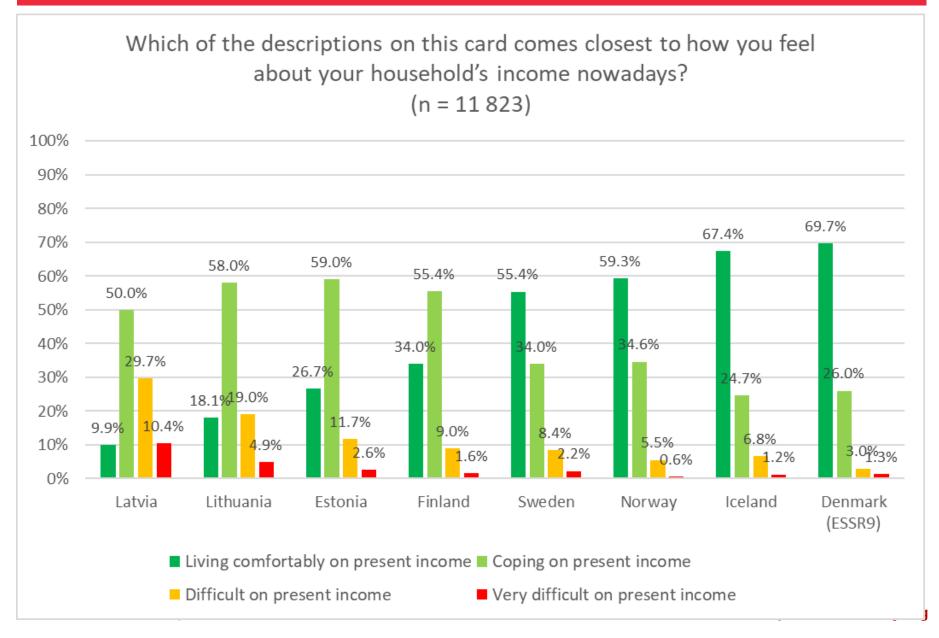




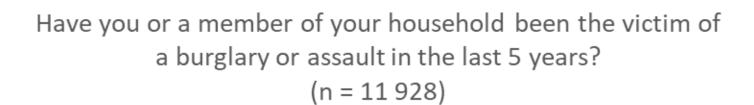
Household's total income, after tax and compulsory deductions, from all sources (n = 10 969)

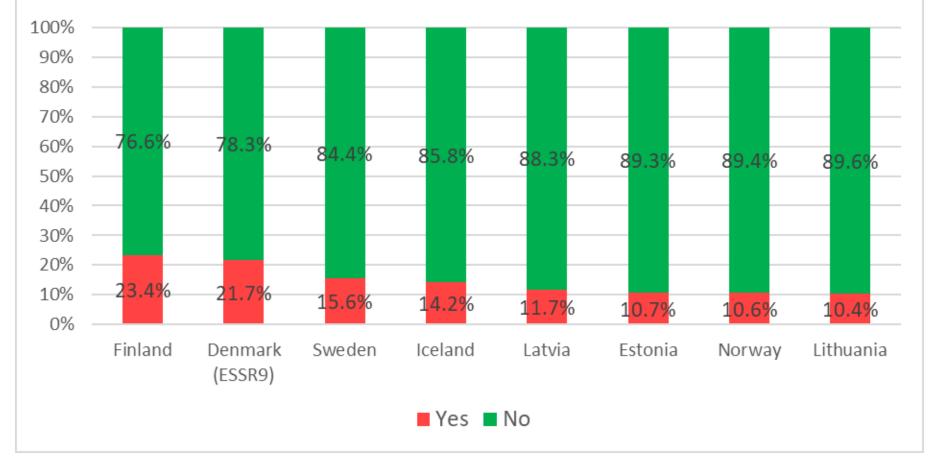








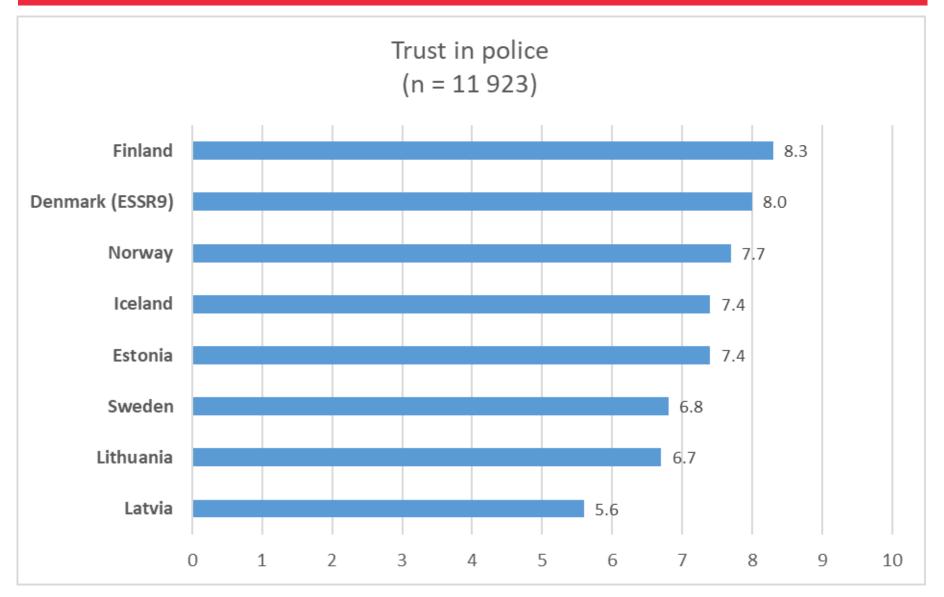




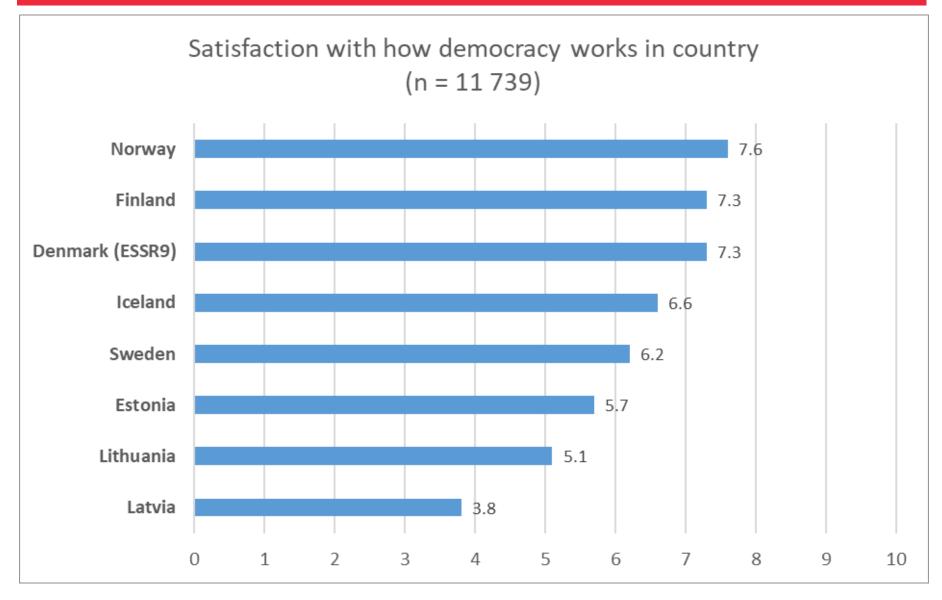




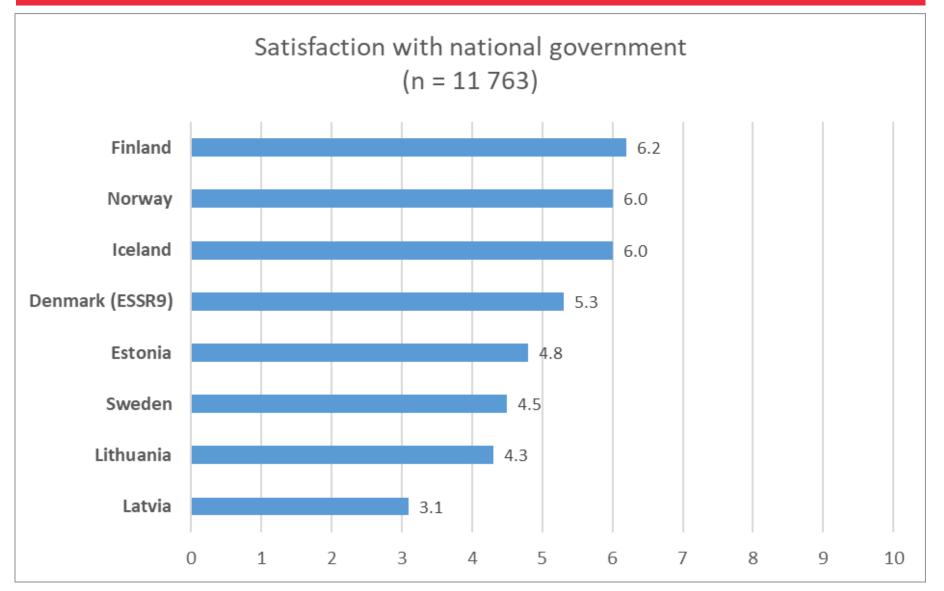




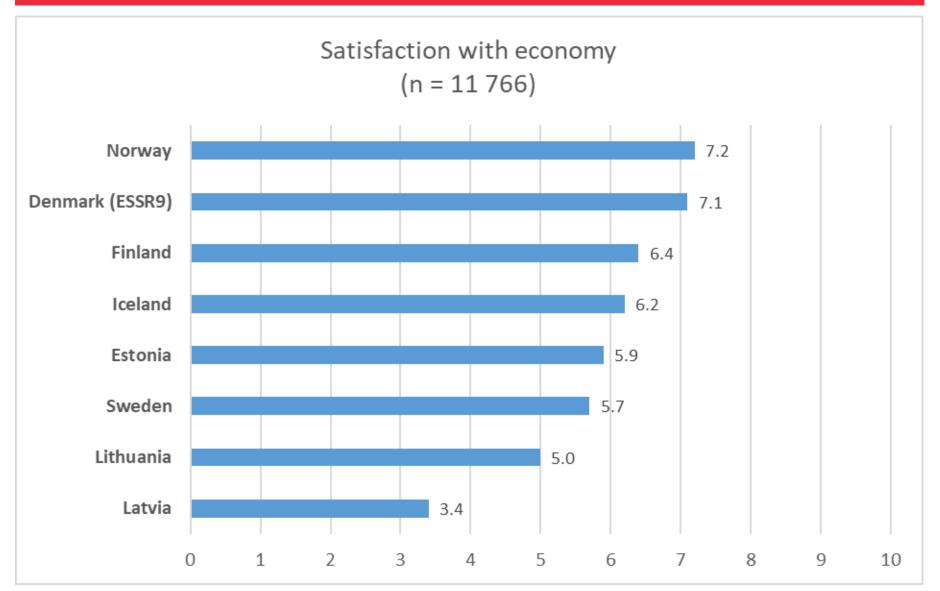




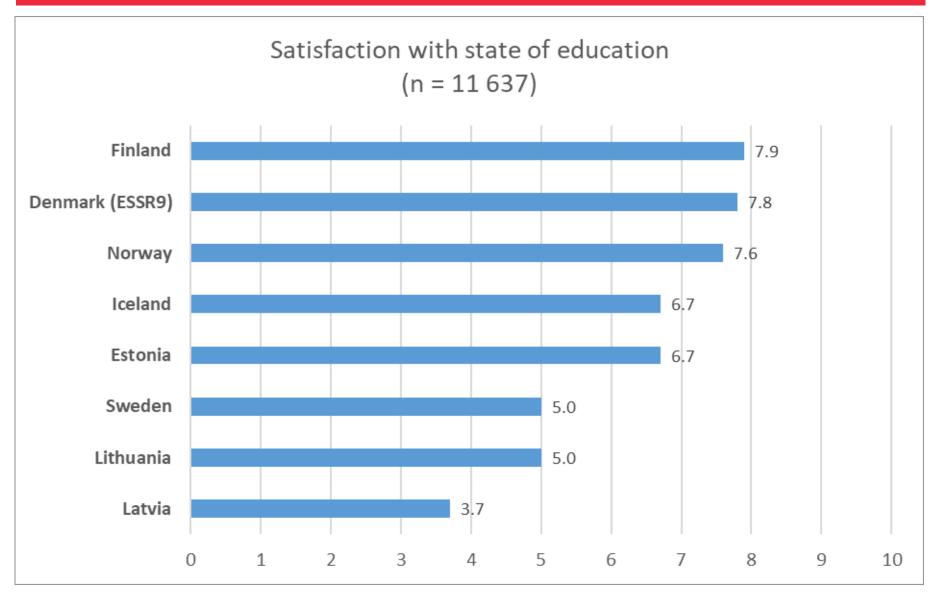




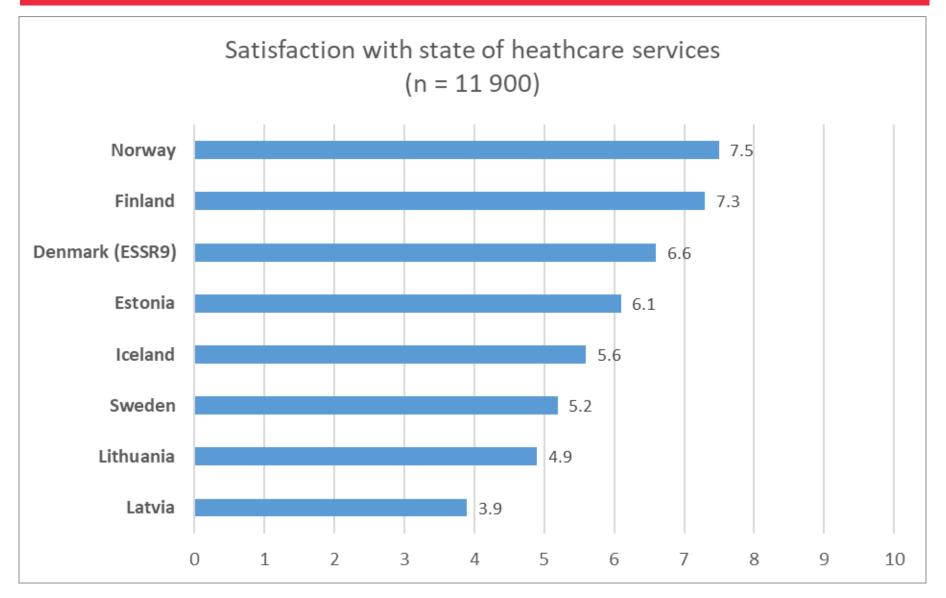















- ☑ Jurijs.nikisins@lu.lv
- ✓ europeansocialsurvey.org
- EuropeanSocialSurvey
- in European-Social-Survey
- **Second Second ESS_Survey**
- ► EuropeanSocialSurveyERIC

